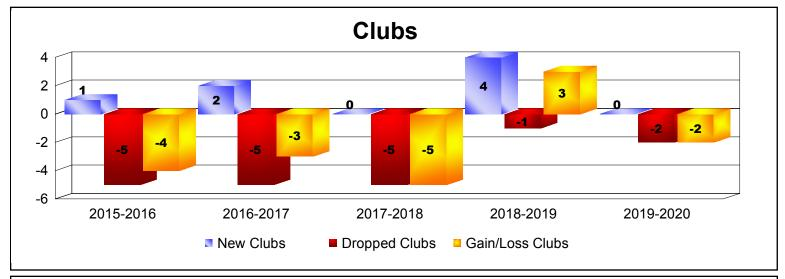
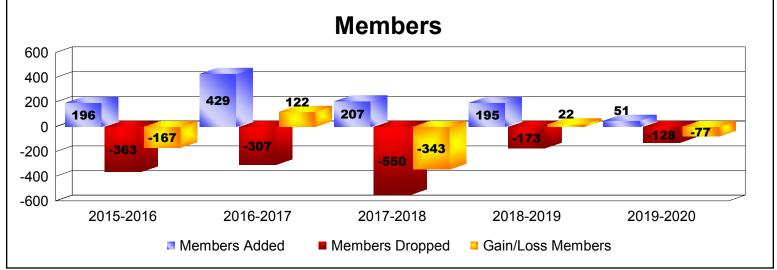
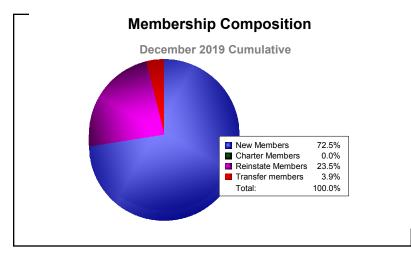
District F 2

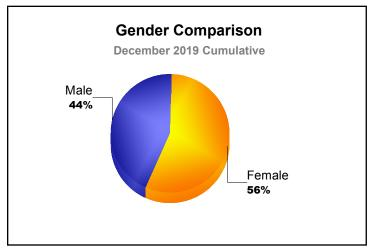
As of December 2019 Cumulative

Year	New Clubs	Dropped Clubs	Gain/ Loss Clubs	New Members	Charter Members	Reinstate Members	Transfer Members	Total Member Added	Total Members Dropped	Gain/ Loss Members
2015-2016	1	-5	-4	141	39	15	1	196	-363	-167
2016-2017	2	-5	-3	345	60	23	1	429	-307	122
2017-2018	0	-5	-5	149	14	44	0	207	-550	-343
2018-2019	4	-1	3	84	104	5	2	195	-173	22
2019-2020	0	-2	-2	37	0	12	2	51	-128	-77
Average	1	-4	-2	151	43	20	1	216	-304	-89









MBR0065 Page 1 of 1 1/6/2020 4:35:51AM